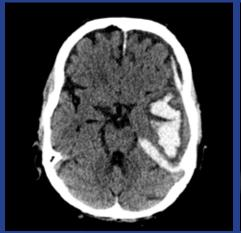
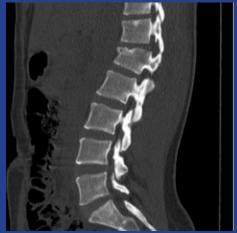




ANNUAL SCIENTIFIC MEETING 27th - 29th SEPTEMBER 2017





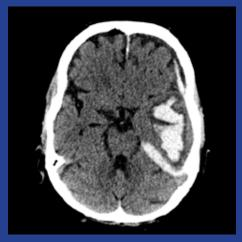


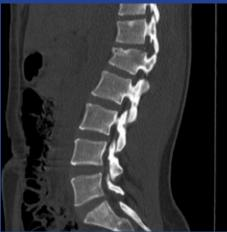
Faculty of Radiologists Dámh na Raideolaithe

Annual Scientific Meeting 27th - 29th September 2017

Prof Max F. Ryan Dean

We gratefully acknowledge Dr Ciara O'Brien an Dr Ciaran Redmond (SpRs) for their assistance in sourcing images for the cover of this programme.







Faculty of Radiologists Royal College of Surgeons in Ireland 123 St. Stephens Green Dublin 2

Phone: 00 353 1 402 2139 / 402 2476 Fax: 00 353 1 402 2466

Web: www.radiology.ie

To register for our scientific meetings please visit www.radiology.ie and follow the link on the home page 'Next Event'

If you have any difficulties registering for the Annual Scientific Meeting please contact: Ms. Patricia McColgan Abbey Conference & Corporate Phone: 00 353 1 648 6130 Email: for2017@abbey.ie

3

MEETING AT A GLANCE

Diagnostic Radiology Programme

WEDNESDAY 27th SEPTEMBER

Faculty Tutorial Room, 4th Floor, RCSI House, 121 St Stephens Green

9.45	Registration
10.15	Welcome Address, Prof Max F. Ryan, Dean, Faculty of Radiologists
10.20	Practice Based Learning/Audit Session
11.30	Scientific Session I
1.15	Lunch (Examinations Hall)
2.00	Scientific Session II
3.30	Tea/Coffee
4.00	Radiation Oncology Scientific Session
7.00	End of Day 1

THURSDAY 28th SEPTEMBER

O'Flanagan Theatre, RCSI

8.30	Registration
8.50	Welcome Address, Prof Max F. Ryan, Dean, Faculty of Radiologists
9.00	Paediatric Trauma Session
10.30	Tea/Coffee
11.00	3 Tips on Trauma
12.30	Honorary Fellow's Lecture
1.00	Lunch (Examinations Hall)
2.00	Trauma – What the Radiologist needs to know
3.30	Tea/Coffee
4.00	Radiology & Radiography Trauma
5.30	End of Day 2

FRIDAY 29th SEPTEMBER

O'Flanagan Theatre, RCSI

8.30	Registration
9.00	Prostate Session
10.30	Tea/Coffee
11.00	European Board of Radiology & European Diploma in Radiology
11.10	Haughton Lecture
12.00	Lunch (Examination Hall)
1.00	The Impact of Advances in Radiation Oncology on Radiology
1.30	Musculoskeletal Trauma
3.00	Tea/Coffee
4.00	Radiologists not Robots – Medicolegal Aspects of Trauma
4.35	Annual General Meeting – Faculty of Radiologists
5.00	End of Day 3

Parallel Session Tutorial Room 4, RCSI		
12.00	ESGAR 2018 - Local Organising Committee	
13.30	Nuclear Medicine Group Meeting	

MEETING AT A GLANCE

Radiation Oncology Programme

FRIDAY 29rd SEPTEMBER

Cheyne Theatre, RCSI

8.30	Registration
9.00	Opening of Meeting by Dr Aileen Flavin
9.10	Session I
10.30	Tea/Coffee
11.00	Session II
12.00	Lunch (Examination Hall)
1.00	Session III
2.30	Tea/Coffee
3.00	Session IV
4.00	Session V – Keynote Address
5.00	End of Day

WEDNESDAY 27th SEPTEMBER

Faculty Tutorial Room, 4th Floor, RCSI House, 121 St Stephens Green Faculty of Radiologists CPD Credits:
Diagnostic Radiology: 4.25 Credits (External)

9.45 – 10.15	Registration		
10.15 – 10.20	Opening Remarks from the Dean, Prof Max F. Ryan		
10.20 – 11.30	Practice Based Learning/Audit Session Moderator: Prof Dermot Malone, Former Dean		
	Practice Based Learning		
10.20	The comparative usefulness of CT, PET-CT and MRI in the diagnosis of epithelial subtype ovarian cancer in postmenopausal women.	Zoe Hutchinson (Winner), Edward Malone Medal	St Vincent's University Hospital
10.28	Breast Cancer Screening- Is It Justified?	Patrick Duffy	Cork University Hospital /Mercy University Hospital
10.36	Supersonic Shear Wave Elastography: What is the Optimal Cut-Off Value for Determining Clinically Significant Hepatic Fibrosis?	Stephen Liddy	Tallaght Hospital
10.44	Is carotid artery stenting as effective as carotid endarterectomy for reducing stroke risk	Emma Carmody	Beaumont Hospital
	Audit		
10.52	Audit of indications for staging imaging in patients with newly diagnosed breast cancer	Charles Sullivan	St James's Hospital
11.00	Lens inclusion during Paediatric CT brain	Aneta Kecler-Pietrzyk	Tallaght Hospital
11.08	Audit of safety and success of non- targeted ultrasound guided renal biopsies	Brian Gibney	Mater Misericordiae University Hospital
11.16	Appropriate imaging in infants with urinary tract infection	Patrick Duffy, (HSE Audit Prize Winner)	Cork University Hospital /Mercy University Hospital
		<u> </u>	

11.30 – 1.15	Scientific Session I
	Moderator: Prof Leo Lawler, Mater Misericordiae University Hospital

TIME	TITLE	PRESENTER	SENIOR AUTHOR	HOSPITAL
11.30	Pre-operative computed tomography in patients with surgically resectable pancreatic adenocarcinoma: Does the time interval between CT and surgery affect survival?	Gerard M Healy	D Malone / E Ryan	St Vincent's University Hospital
11.39	Ultra Low Dose CT Using Model Based Iterative Reconstruction for Assessment of Tibial Fracture Healing Following Intramedullary Nail insertion	Karl James	M Maher	Cork University Hospital
11.48	Diagnostic Quality Imaging of the Acute Abdomen using Low Dose CT and Model Based Iterative Reconstruction	Karl James	OJ O'Connor	Cork University Hospital
11.57	Traumatic fractures of the elbow joint in Children: Principles of imaging and current orthopaedic management	Heba Elbaaly	R. Hayes	Our Lady's Children's Hospital Crumlin
12.04	Posteromedial corner of the knee injuries, an overlooked radiological entity: a case report and review of the literature	Shane M. Crilly	J. Ryan	SKG radiology, Perth, Western Australia and Department of Diagnostic Radiology, Sligo General Hospital
12.13	Recall of unstructured radiology reports is significantly inferior to that of structured reports	Bryan Buckley	C Ridge	Mater Misericordiae University Hospital
12.22	Automatic chest radiograph magnification on PACS - A potential source of interpretative error	Aaron D Stirling	JG Murray	Mater Misericordiae University Hospital
12.31	CT cervico-cerebral angiography in acute stroke. Can we justify aortic arch imaging?	Gavin Sugrue	S Murphy, EC Kavanagh	Mater Misericordiae University Hospital
12.40	Pelvic MRI imaging in Pregnancy and the Puerperium	Roisin O Cearbhail	LP Lawler	Mater Misericordiae University Hospital
12.49	Pelvic musculoskeletal MRI findings in pregnancy and the peri - partum period	Heather K Moriarty	LP Lawler	Mater Misericordiae University Hospital
12.58	Monitoring of Radiation Dose using Dose Tracking Software in a Neurovascular Intervention Room	Holly Acton, Winner, Fielding Medal		Cork
1.15 – 2.00	Coffee/Sandwiches	J	l	

ĺ	2.00 – 3.30	Scientific Session II
		Moderator: Dr Niall Sheehy, St James's Hospital

TIME	TITLE	PRESENTER	SENIOR AUTHOR	HOSPITAL
2.00	CTPA imaging in patients undergoing proximal femoral fracture repair.	Peter D Moriarty	M Maher	Cork University Hospital
2.09	Should we delay CT angiography in acute stroke patients until renal function is known?	Z. Afolabi	PJ MacMahon	Mater Misericordiae University Hospital
2.18	Prospective Evaluation of Ultrasound as the Primary Imaging Tool in Diagnosing Acute Uncomplicated Appendicitis	Aoife Lee	MM Morrin	Beaumont Hospital
2.27	The Delayed Vessel Sign and Subtraction Multiphase CT Angiography – Novel Techniques to Improve Detection of Intracranial Vessel Occlusions	Danielle Byrne	PJ MacMahon	Mater Misericordiae University Hospital
2.36	"Arrest(ed) Development" - Quality improvement in emergency scenarios in Interventional Radiology.	Michael K. O'Reilly	L Lawler	Mater Misericordiae University Hospital
2.45	The Effect of a Computed Tomography Pulmonary Angiogram in Pregnancy on Neonatal Screening Thyroid Stimulating Hormone Values.	Sinead Culleton	D Sheppard	University Hospital Galway
2.54	False negative reporting of abdominal X-rays – are we getting lazy?	Peter McAnenea	PA McCarthy	University Hospital Galway
3.03	CT-guided transgluteal drainage of deep pelvic abscesses	Stephen F Murphy	JF Meaney	St James's Hospital
3.12	Novel use of a pneumatic compression device for haemostasis of haemodialysis fistula access catheterisation sites	Michael O'Reilly, Winner Registrar's Prize		Mater Misericordiae University Hospital
3.30 – 4.00	Coffee			

4.00 -7.00	Radiation Oncology Scientific Session (St Luke's Registrars Prize)

THURSDAY 28th SEPTEMBER

O'Flanagan Theatre, RCSI Faculty of Radiologists CPD Credits: 6 Credits (External)

8.30 – 8.50	Registration
8.50 – 8.55	Opening Remarks from the Dean, Prof Max F. Ryan

9.00 – 10.30	Paediatric Trauma Session Moderator: Dr Angela Byrne, Our Lady's Children's Hospital Crumlin		
9.00 – 9.10	Introduction to General Paediatric Trauma	Dr Eoghan Laffan	Children's University Hospital, Temple St
9.10 – 9.20	Elbow & Upper Limb	Dr Thara Persaud	Tallaght Hospital
9.20 – 9.30	Lower Limb	Dr Stephanie Ryan	Children's University Hospital, Temple St
9.30 – 9.50	Non-Accidental Trauma	Dr Eithne Phelan	Our Lady's Children's Hospital, Crumlin
9.50 – 10.10	DDH; National Screening Programme	Dr Ailbhe Tarrant	Rotunda Hospital
10.10 – 10.30	Update on the National Paediatric Hospital	Dr Aisling Snow	Our Lady's Children's Hospital, Crumlin

10.30 – 11.00	Opening of Technical Exhibition (Examinations Hall)
	Coffee

11.00 – 12.30	3 Tips on Trauma Moderator: Dr Peter Kavanagh, Connolly Hospital, Blanchardstown		
11.00 – 11.10	Paediatric Trauma	Dr Conor Bogue	Cork University Hospital
11.10 – 11.25	Skeletal Trauma	Dr Patricia Cunningham	Louth Meath Hospital Group
11.25 – 11.30	Renal Trauma	Dr Peter Beddy	St James's Hospital
11.30 – 11.40	Thoracic Trauma	Prof Michael Maher	Cork University Hospital
11.40 – 11.50	Spinal Trauma	Dr Peter MacMahon	Mater Misericordiae University Hospital
11.50 – 12.00	Closed Head Trauma, Facial Bones Trauma, Orbits Trauma	Dr Alan O'Hare	Beaumont Hospital
12.00 – 12.05	Abdomen Trauma	Dr Anne Walsh	Mercy University Hospital
12.05 – 12.30	Q& A		

12.30 – 1.00	Honorary Fellow's Lecture
	Moderator: Prof Max F. Ryan, Dean
	Prof Peter Munk, Vancouver General Hospital
	"The Hopeless Case - Imaging Guided Palliative Treatment of Metastatic Bone Disease"

1.00 – 2.00	Lunch (Examinations Hall)	Lunch (Examinations Hall)		
2.00 – 3.30	Trauma – What the Radiologist needs to know Moderator: Dr Anna Marie O'Connell, Galway Univ	Trauma – What the Radiologist needs to know Moderator: Dr Anna Marie O'Connell, Galway University Hospital		
2.00 – 2.30	The Radiologist and the Trauma Team	Dr Giles Maskell	Royal Cornwall Hospitals NHS Trust	
2.30 – 3.00	Major Trauma Challenges: From Roadside to Bedside	Dr Adrian Murphy	Cork University Hospital and Mercy University Hospital, Cork	
3.00 – 3.30	Management of Arterial Trauma in 2017	Mr Tony Moloney	Limerick University Hospital	
,				
3.30 – 4.00	Coffee (Examinations Hall)			
4.00 – 5.30	Radiology & Radiography Trauma Moderator: Dr Anthony Ryan, University Hospital W	Radiology & Radiography Trauma Moderator: Dr Anthony Ryan, University Hospital Waterford		
4.00 – 4.50	Neurological trauma and the radiological appearance of elder abuse	Dr Kieran Murphy	Department of Medical Imaging at the University of Toronto	
4.50 – 5.10	The challenges of imaging the paediatric trauma patient	Ms Elizabeth Masterson	Our Lady's Hospital for Sick Children	
5.10 – 5.30	CT and MR contrast and the breastfeeding Mother: evidence based practice	Dr Gabrielle Colleran	Children's University Hospital, Temple St	
6.00 – 7.30	Drinks Reception – Shelbourne Hotel, Adam Suite			

FRIDAY 29th SEPTEMBER 2017

O'Flanagan Theatre, RCSI Faculty of Radiologists CPD Credits: 6 Credits (External)

8.30 - 9.00	Registration		
9.00 – 10.30	Prostate Session Moderators: Dr Peter Beddy, St James's Hospital / Dr Joan Heneghan, University Hospital Waterford		
9.00 – 9.20	Prostate Cancer Diagnosis	Dr Peter Beddy	St James's Hospital
9.20 – 9.40	Optimising Prostate MRI and Reporting Standards	Dr Tristan Barrett	University of Cambridge, UK
9.40 – 10.00	MRI Guided Prostate Biopsy	Dr Carmel Cronin	Mater Misericordiae Universit
10.00 – 10.20	Assessment of disease recurrence Post cancer treatment: PSMA-PET CT and beyond	Dr Ciaran Johnston	St James's Hospital
10.30 – 11.00	Coffee (Examinations Hall)		
11.00 – 11.10	European Board of Radiology & European Diploma in Radiology (EDiR) Dr Adrian Brady, Mercy University Hospital		
11.10 – 12.00 12.00 – 1.00	Haughton Lecture Moderator: Prof Max F. Ryan, Dean Dr Giles Maskell, Royal Cornwall Hospitals NHS THOMAGE HOW Radiologists Think Lunch	Trust	
12.00 – 1.00	Lunch		
1.00 – 1.30	The Impact of advances in Radiation Oncology o Prof Nicholas Slevin, The Christie NHS Foundation Moderator: Prof Max F. Ryan, Dean		
1.30 – 3.00	Musculoskeletal trauma Moderator: Dr Julie O'Brien, University Hospital Lim	nerick	
1.30 – 2.00	"Dual Energy Musculoskeletal CT in the Emergency Room"	Prof Peter Munk	Vancouver General Hospital
2.00 – 2.20	MRI of Ankle Joint Injuries	Dr Frank McGrath	Beaumont Hospital
2.20 – 2.40	Knee Joint and Stability for the General Radiologist	Prof James Harty	Cork University Hospital
2.40 – 3.00	MRI of Shoulder Injuries	Dr Sean McSweeney	Cork University Hospital
3.00 – 3.30	Coffee (Examinations Hall)		

Radiologists not Robots – Medicolegal Aspects of Trauma Moderator: Dr Adrian Brady, Mercy University Hospital		
Easily missed cases in musculoskeletal trauma	Dr Diane Bergin	University Hospital Galway
Errors & Discrepancies	Dr Adrian Brady	Mercy University Hospital
Practical Applications of QI Programme	Dr John Feeney	Tallaght Hospital
Faculty of Radiologists – Annual General Meeting (O'Flanagan Theatre) Fellows of the Faculty are welcome to attend		
	LIB	
	Moderator: Dr Adrian Brady, Mercy University Ho Easily missed cases in musculoskeletal trauma Errors & Discrepancies Practical Applications of QI Programme Faculty of Radiologists – Annual General Meeting Fellows of the Faculty are welcome to attend	Moderator: Dr Adrian Brady, Mercy University Hospital Easily missed cases in musculoskeletal trauma Dr Diane Bergin Errors & Discrepancies Dr Adrian Brady Practical Applications of QI Programme Dr John Feeney Faculty of Radiologists – Annual General Meeting (O'Flanagan Theatre)

RADIATION ONCOLOGY PROGRAMME

FRIDAY 29th SEPTEMBER

Cheyne Theatre, RCSI

Faculty of Radiologists CPD Credits: 6 Credits (External)

TIME	TITLE	PRESENTER	
8.30 – 9.00	Registration		
9.00	Opening of ASM Chair Dr Aileen Flavin		
9.10-10.30	Session 1 Moderator: Dr Sinead Brennan		
9.10	Evolving Paradigms in Head and Neck Cancer Treatment	Dr Kathy Rock	
9.30	Ipsen Travelling Fellowship 2016: The Peter Mac Experience	Dr Aidan Cole	
10.10	Integrating Geriatric Medicine Principles into Oncology	Ms Anita O Donovan	
10.30-11.00	Coffee (Examinations Hall)		
11.00-12.00	Session 2 Moderator: Dr Rhun Evans		
11.00	Radiotherapy in Lung Cancer-Novel Approaches and New Horizons	Dr Gerry Hanna	
11.30	Breast Cancer Radiotherapy in 2017	Dr Lorraine Walsh	
12.00-13.00	Lunch		
13.00-14.30	Session 3 Moderators Dr Ann Gribben/ Dr Michael Maher		
13.00	The Future of Image Guided SBRT	Dr Daniel Cagney	
13.20	Irradiating Mediastinal lymphoma: "To breathe or not to breathe?"	Dr Charles Gilham	
13.30	DIBH for lymphoma; The St Luke's experience MsTracey Folliard		
13.40	Evaluating the Impact of a Canadian National Anatomy and Radiology Contouring Bootcamp for Radiation Oncology Residents Ms Leah D'Souza		
14.00	Current Systemic Treatment Options in Breast Cancer	Dr Conleth Murphy	
14.30-15.00	Coffee (Examinations Hall)		
15.00-16.00	Session 4 Moderator: Prof. Brendan McClean		
15.00	Debate: SBRT is Standard of Care for Patients with Oligometastatic Disease	For: Prof John Armstrong Against: Dr Paul Kelly	
15.35	The National Programme for Radiation Oncology in Ireland	Dr Joe Martin	
16.00-17.00	Session 5 Keynote lecture: Introduction: Dr Jerome Coffey		
16.00	Prof Nicholas Slevin. Honorary Fellow 2017 The impact of Organisational Changes on Service Delivery in Clinical Oncology.		
7.00	Honorary Conferring & Black Tie Dinner & Medal Presentations		

DIAGNOSTIC RADIOLOGY POSTER DISPLAY LIST

DISPLAY NO. 1

An Audit of documentation of referrer opinion on trauma/emergency radiographs by Emergency Department physicians on NIMIS

S. M. Crilly, E. McElroy1, V. Gough

Department of Radiology, Cavan General Hospital, Co. Cavan.

DISPLAY NO. 2

An Investigation of the Incidence of Renal Stones on CT KUB in Patients Presenting to the Emergency Department

C Waters, Department of Radiology, University Hospital Galway.

P. McCarthy, Department of Radiology, University Hospital Galway.

J. O'Donnell, Emergency Department, University Hospital Galway.

DISPLAY NO. 3

Audit on the use of abdominal x-rays in the Emergency Department

T Anderson, Binchy J, O'Donnell J.

Emergency Department. University Hospital Galway, Galway.

DISPLAY NO. 4

Reducing Unnecessary Cervical Spine Radiographs in Trauma: Implementation of Clinical Indication Ordering Criteria

J Hynes, Department of Radiology, Tallaght Hospital.

M Rochford, Department of Emergency Medicine, Tallaght Hospital

DISPLAY NO. 5

Diagnosis of Inguinal and Femoral Hernias with CT.

S Liddy, C Shortt.

Department of Radiology, Tallaght Hospital, Dublin

DISPLAY NO. 6

Trampolining injuries in children, an emerging source of paediatric trauma: a literature review of epidemiology, radiological features and management strategies

Shane M. Crilly1, Eileen McElroy,2 Jonathan Ryan 3,4

- 1. Department of Surgery, Royal Perth Hospital, Perth, Western Australia 6004,
- 2. Department of General Medicine, Fiona Stanley Hospital, Perth, Western Australia,
- 3. SKG radiology, Subiaco, Perth, Western Australia 6014,
- 4. Department of Diagnostic Radiology, Sligo General Hospital, Sligo

DISPLAY NO. 7

Lost Art of Clinical examination: audit of requests of extremity trauma from Emergency Department

N El Saeity2, N Ramesh2

- 1. Department of Medicine,
- 2. Department of Radiology, Midland Regional Hospital, Portlaoise

DISPLAY NO. 8

Farm related trauma: Imaging Review

N El Saeity^, T Simlane+ N Ramesh^

- *Department of Medicine, Midland Regional Hospital, Portlaoise
- ^Department of Radiology, Midland Regional Hospital, Portlaoise
- + Department of Radiology, University Hospital, Kerry, Tralee

DIAGNOSTIC RADIOLOGY POSTER DISPLAY LIST

DISPLAY NO. 9

Recreational trauma related to playground, bouncy caste and trampoline use: Imaging essay N El Saeity $^{\wedge}$, T Simlane+ N Ramesh $^{\wedge}$

- *Department of Medicine, Midland Regional Hospital, Portlaoise
- ^Department of Radiology, Midland Regional Hospital, Portlaoise
- +Department of Radiology, University Hospital, Kerry, Tralee

DISPLAY NO. 10

Role of imaging in trauma of geriatric patients

N El Saeity^ T Simlane+N Ramesh^

- *Department of Medicine, Midland Regional Hospital, Portlaoise
- ^Department of Radiology, Midland Regional Hospital, Portlaoise
- +Department of Radiology, University Hospital, Kerry, Tralee

DISPLAY NO. 11

Extra-osseous Image Findings in Facial Trauma - A Pictorial Exhibit

- L. Stassen, Department of Maxillofacial Surgery, St. James' Hospital, Dublin
- I. Brennan, Department of Radiology, St. James' Hospital, Dublin
- D. McGoldrick, Department of Maxillofacial Surgery, St. James' Hospital, Dublin

DISPLAY NO. 12

Alternative and incidental findings in CTPA imaging of Patients undergoing repair of proximal femur fractures

PD Moriarty (1), HK Moriarty (2), M Twomey (3), M Maher (3), J Harty (1).

- 1. Department of Orthopaedic Surgery, Cork University Hospital, Wilton, Cork.
- 2. Department of Radiology, Mater Misericordiae University Hospital, Eccles St, Dublin 7.
- 3. Department of Radiology, Cork University Hospital, Wilton, Cork.

DISPLAY NO. 13

Eponymous Trauma Fractures; An Interactive Pictorial Review

S Clifford & Z Hutchinson

Department of Radiology, St. Vincent's University Hospital, Elm Park, Dublin 4.

DISPLAY NO. 14

Peri-operative CT imaging in Patients undergoing repair of proximal femur fractures

PD Moriarty (1), HK Moriarty (2), M Twomey (3), M Maher (3), J Harty (1).

- 1. Department of Orthopaedic Surgery, Cork University Hospital, Wilton, Cork.
- 2. Department of Radiology, Mater Misericordiae University Hospital, Eccles St, Dublin 7.
- 3. Department of Radiology, Cork University Hospital, Wilton, Cork.

DISPLAY NO. 15

Chest x-ray analysis of line and tube misplacement

Niall M. Bergin, Department of Radiology, University Hospital Galway Peter A. McCarthy, Department of Radiology, University Hospital Galway

DISPLAY NO. 16

Imaging and classification of cervical spine injury in adult trauma

F Delaney, Senior House Officer, The Prince Charles Hospital, Brisbane, Australia I Bickle, Consultant Radiologist, RIPAS Hospital, Brunei

C Hacking, Consultant Radiologist, Royal Brisbane and Women's Hospital, Brisbane, Australia

A Dixon, Consultant Radiologist, The Alfred Hospital, Melbourne, Australia

H Knipe, Radiologist, The Royal Melbourne Hospital, Melbourne, Australia

DIAGNOSTIC RADIOLOGY POSTER DISPLAY LIST

DISPLAY NO. 17

Internal Carotid Artery and Vertebral Artery Dissection – Typical Imaging Appearances

D. Herlihy, M. Sheehan, A. O'Hare, J. Thornton, S. Power, P. Brennan, S. Looby,

Department of Radiology, Beaumont Hospital

DISPLAY NO. 18

Peripheral Convexal Subarachnoid Haemorrhage: A diagnostic approach to imaging

Dr A O'Hare, Dr P Brennan, Dr J Thornton, Dr S Power, Dr S Looby

Department of Radiology, Division of Neuroradiology, Beaumont Hospital, Beaumont Road, Dublin 9

DISPLAY NO. 19

Post traumatic Carotid pseudoaneurysm associated with thyroid horn fracture in an MMA fighter: a case report and review of the literature

Shane M. Crilly,1 Eileen McElroy,2 Jonathan Ryan 3,4

- 1. Department of Surgery, Royal Perth Hospital, Perth, Western Australia 6004,
- 2. Department of General Medicine, Fiona Stanley Hospital, Perth, Western Australia,
- 3. SKG radiology, Subiaco, Perth, Western Australia 6014,
- 4. Department of Diagnostic Radiology, Sligo General Hospital, Sligo

DISPLAY NO. 20

Out of Hours IR Services in a Major Teaching Hospital

T Anderson, H K Moriarty, C Farrelly, T Geoghegan, S Gilchrist, L P Lawler

Department of Radiology, Mater Misericordiae University Hospital, Eccles St, Dublin 7

DISPLAY NO. 21

Incidence of internal derangement detected by MRI and spectrum of imaging in acute knee trauma in a tertiary care hospital

S.Habib, K.O'Regan

Department of Radiology, Cork University Hospital, Wilton, Cork.

DISPLAY NO. 22

Establishment of an Ultra Low Dose Protocol for CT Assessment of Tibial Fracture Following Intramedullary Nail Insertion

Olden KL, James K, Maher MM, O'Connor OJ

Department of Radiology, Cork University Hospital, Cork.

DISPLAY NO. 23

The value of SPECT CT in the diagnosis and management of occult and subtle fractures.

Hughes, K. Moroney, P. *Lawler, L.P.

Department of Trauma and Orthopedic Surgery, Mater Misericordiae University Hospital, Dublin.

*Department of Radiology, Mater Misericordiae University Hospital, Dublin, Ireland.

DISPLAY NO. 24

Now you see it, now you don't: A case series of spontaneously resolving pneumatosis intestinalis in three patients.

J Kerr, A McErlean, M Lee1, Department of Radiology, Beaumont Hospital

AC Rogers2, W Robb2, Department of General Surgery, Beaumont Hospital.

DISPLAY NO. 25

Reliable Signs of Testicular Torsion; what a radiologist needs to know.

E O'Dwyer, Department of Radiology, Tallaght Hospital, Dublin 24

C O'Brien, Department of Radiology, Tallaght Hospital, Dublin 24

WC Torreggiani, Department of Radiology, Tallaght Hospital, Dublin 24

C Shortt, Department of Radiology, Tallaght Hospital, Dublin 24

NOTES

NOTES	



RCSI Faculty of Radiologists Royal College of Surgeons in Ireland Coláiste Ríoga na Máinleá in Eireann 123 St Stephen's Green, Dublin 2 Tel: +353 1 402 2139

Email: radiology@rcsi.ie www.radiology.ie